

# Seed Handling



## **16 Models - Lowest Center of Gravity**



strobelmfg.com

308.548.2254

## **Box Seed Tenders**





3 Box Lo-Profile

4 Box Lo-Profile



2 Box Standard

## **Lowest Profile on the Market**

#### **Patented Technology**

Unique low profile design is safe and efficient; the simple one handle lockdown keeps the boxes secure

#### **Increased Box Guide Height**


Increased visibility for easy and efficient loading of boxes

#### **One-Piece Rubber Gasket**

Purpose-built to provide accurate and smooth seed transfer from pro box to tender

#### **Bolt-On Deck**

Removable deck keeps gravel and debris out; allows for easy access below



One Piece Rubber Gasket



Patented One Handle Lockdown



Bolt-On Deck / Box Guides

## 24 Month Strobel Strong Warranty!

#### strobelmfg.com

308.548.2254

## **Bulk Seed Tenders**



**BT 100 Bumper Hitch** 



**BT 200 Bumper Hitch** 

"The Strobel low profile is fantastic...it is safe and makes the job easier. The tender is well built and balanced right. It doesn't overload the truck and it won't break."

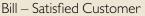
Kevin – Seed Dealer



BT 200 Gooseneck

"I'm so glad I bought my Strobel BT300. I just call my seed dealer and load it up! I have a couple neighbors who saw mine...and now they bought one."

BT 300 Gooseneck





BT 400 Gooseneck



308.548.2254



## **Skid Mount Tenders**



### Skid Models Available in All Sizes to Fit on Flatbed Trailers



## **Optional Equipment**

- Dry Talc Applicator Kit
- Liquid Inoculant Kit
- Dual Work Light Kit
- Scale Package (5 Bar System)
- Gooseneck Hitch (3, 4, & 6 Box Models)
- Wireless Remote Auger Control
- Bin Dividers (Bulk Only)





Dry / Liquid Applicators





Dual Work Lights



Intercomp® Scale



Wireless Remote



308.548.2254

## Features

### **Standard Features**

- Electric Start Motor
  2 Box Model 7.0 hp
  3, 4, & 6 Box Models Kohler<sup>®</sup> 9.5 hp
- 9.5 hp Kohler<sup>®</sup> Electric Start Motor on 200, 300 and 400 Bushel Models
- Heavy Duty Superior<sup>®</sup> Gear Box
- 12 Volt Solenoid Operated Clutch
- Folding Auger 14' 4" Discharge Height for Maximum Reach; Parker® 12 Volt Electric/Hydraulic Actuator
- Toggle Switch Throttle Control from End of Discharge Tube (Push Button Optional)
- 3-Stage Telescoping Discharge Drop Tube with 19' 9" Reach
- Lundell<sup>®</sup> Poly-Cupped Flighting
- Electric Brakes on Both Axles with Brakeaway Safety Brakes
- Twin Torsion Axles
- LED Tail, Turn & Brake Lights, 2-5/16" Ball, and Safety Chains
- Complete Light Package, Full Fenders and 10,000 lb Center Mount Jack (Gooseneck Only)
- Rollover Shur-Lok<sup>®</sup> Tarp (Bulk Only)
- Hoppers Hold 100 Bushels / 125 Units with Individual Shutoff Gates and Sight Windows (Bulk Only)



Folding Auger with Electric/Hydraulic Actuator





9.5 hp Electric Start Motor



Heavy Duty Superior Gear Box




Waterproof Switch Box

Rollover Tarp (Shur-Lok®)

## **University Study**

Research shows that poly-cupped flighting is superior to conveyor, brush and steel auger.



#### strobelmfg.com

308.548.2254



## **Specifications**

## **Box Seed Tenders**

	2 Box LP	2 Box STD	3 Box LP	3 Box GN	4 Box LP	4 Box GN	6 Box GN
Capacity (total)	2 seed boxes	2 seed boxes	3 seed boxes	3 seed boxes	4 seed boxes	4 seed boxes	6 seed boxes
Deck Height	32"	40"	32"	32"	32"	32"	45"
Overall Height	8' 8"	8' 2"	8' 8"	8' 8"	8' 8"	8' 8"	8' 8"
Overall Length	16' 8"	14' 10"	21'8"	25' 10"	26' 8"	30' 10"	33'10"
Overall Width	7'	7'	7'	7'	7'	7'	8'4"
Auger Size (vertical)	7"	5"	7"	7"	7"	7"	7"
Discharge Height	14' 4"	14' 4"	14' 4"	14' 4"	14' 4"	14' 4"	14' 4"
Discharge Reach	19' 9"	19' 9"	19' 9"	19' 9"	19' 9"	19' 9"	19' 9"
Motor (electric start)	Kohler 7 hp	Kohler 7 hp	Kohler 9.5 hp	Kohler 9.5 hp	Kohler 9.5 hp	Kohler 9.5 hp	Kohler 9.5 hp
Brakes	Electric	Electric	Electric	Electric	Electric	Electric	Electric
Axles (torsion)	2 • 3,500 lb	2 • 3,500 lb	2•6,000 lb	2 • 6,000 lb	2 • 7,000 lb	2 • 7,000 lb	2 • 10,000 lb
Tire Size	205/75R15	205/75R15	225/75R15	225/75R15	235/85R16	235/85R16	235/75R17.5
Wheel Size	15″ - 5 hole	15″ - 5 hole	15″ - 6 hole	15″ - 6 hole	16″ - 8 hole	16″ - 8 hole	17.5″ - 8 hole
Hitch Type	2-5/16" Ball	2-5/16" Ball	2-5/16" Ball	2-5/16" Ball	2-5/16" Ball	2-5/16" Ball	2-5/16" Ball
Appr. Weight (empty)	2,250 lbs	2,350 lbs	2,750 lbs	3,150 lbs	3,200 lbs	3,950 lbs	6,050 lbs

#### **Bulk Seed Tenders**

	BT 100	BT 200	BT 200 GN	BT 300	BT 300 GN	BT 400 GN
Capacity (total)	100 bu. / 125 unit	200 bu. / 250 unit	200 bu. / 250 unit	300 bu. / 375 unit	300 bu. / 375 unit	400 bu. / 500 unit
Overall Height	7' 9"	7' 9"	7' 9"	7' 9"	7' 9"	7' 9"
Overall Length	16' 9"	21'	25'	29 ' 3"	33' 3"	41' 6"
Overall Width	8' 4"	8' 4"	8' 4"	8' 4"	8' 4"	8' 4"
Discharge Height	14' 4"	14' 4"	14' 4"	14' 4"	14' 4"	14' 4"
Discharge Reach	19' 9"	19' 9"	19' 9"	19' 9"	19' 9"	19' 9"
Motor (electric start)	Kohler 7 hp	Kohler 9.5 hp	Kohler 9.5 hp	Kohler 9.5 hp	Kohler 9.5 hp	Kohler 9.5 hp
Brakes	Electric	Electric	Electric	Electric	Electric	Electric
Axles (torsion)	2 • 3,500 lb	2 • 7,000 lb	2 • 7,000 lb	2 • 10,000 lb	2 • 10,000 lb	3 • 10,000 lb
Tire Size	205/75R15	235/85R16	235/85R16	235/75R17.5	235/75R17.5	235/75R17.5
Wheel Size	15″ - 5 hole	15″ - 8 hole	15″ - 8 hole	17.5″ - 8 hole	17.5″ - 8 hole	17.5″ - 8 hole
Hitch Type	2-5/16" Ball					
Appr. Weight (empty)	2,160 lbs	3,800 lbs	4,450 lbs	6,125 lbs	6,600 lbs	8,650 lbs

## Skid Seed Tenders

	2 Box	3 Box	4 Box	6 Box	BT 100	BT 200	BT 300	BT 400
Capacity (total)	2 seed boxes	3 seed boxes	4 seed boxes	6 seed boxes	100 bu./ 125 unit	200 bu./ 250 unit	300 bu./ 375 unit	400 bu./ 500 unit
Overall Height	7' 4"	7' 4"	7' 4"	8' 8"	6' 8"	6' 8"	6' 8"	6' 8"
Overall Length	15' 6"	20' 6"	26' 8"	25' 10"	11'	17' 7"	26' 6"	33' 1"
Overall Width	6'	6'	6'	7'	7' 4"	7' 4"	7' 4"	7' 4"
Motor (electric start)	Kohler 7 hp	Kohler 9.5 hp	Kohler 9.5 hp	Kohler 9.5 hp	Kohler 7 hp	Kohler 9.5 hp	Kohler 9.5 hp	Kohler 9.5 hp
Appr. Weight (empty)	1,600 lbs	2,300 lbs	2,550 lbs	3,800 lbs	1,550 lbs	3,000 lbs	5,025 lbs	6,775 lbs



308.548.2254 sales@strobelmfg.com

## The Strobel Family











Since 1946, the Strobel name has been synonymous with high quality, durable products that meet the needs of customers across the country and around the world. Throughout the last seven decades, "innovation" has been forefront - beginning with Leonard Strobel's blacksmith shop in the early days to the next generation of products for farmers, contractors, feedlots and ranches.

In 2008, Steve and Belinda launched Strobel Manufacturing (formerly Strobel Industries). Their commitment to family and faith permeates every part of the company - serving and caring for the employees, the customer and the broader community in which they live.

Today, the entire Strobel team remains committed not just to innovation, but to the strong tradition of integrity, character and quality craftsmanship.

Strobe

Every piece of machinery carries the Strobel Strong Warranty - covering parts, material and workmanship.

This industry-leading warranty gives the customer peace of mind and hassle-free protection.



# At Work...Strobel Strong

#### strobelmfg.com

308.548.2254



Purpose-Built Product Line

## All Equipment is Available in Various Models

